

Portfolio

James Kemp KLC graduate, 2024

About me

Before becoming a garden designer, I spent much of my professional career working in the not-for-profit sector. My professional experience includes policy research, project management, business process improvements, fundraising, and communications.

I love the design process:

- working with a client to discover the brief is a deeply rewarding;
- it's exciting to find where ideas can be pushed in unexpected ways; and
- collaborating creatively in a team containing diverse experience and skills is wonderful.

Skills

- Vectorworks
- SketchUp
- Visualisation
- Adobe Photoshop and InDesign

Professional experience

- Garden designer, Kemp Garden Design
- Gardener, Nicholsons Nursery
- Gardener (volunteer), Bridewell Gardens, Mental Health Recovery Garden
- Head of Fundraising and Comms, International Tree Foundation
- Head of Strategic Communications Planning, Oxfam
- Trustee, Nominet Charitable Trust
- Project Manager, Nominet
- Policy Researcher and Fundraising Manager, Oxford Research Group

Other

- PGDip. Garden Design. KLC School of Design
- PGCert. Psychodynamic Counselling, University of Oxford
- Project management: Scrum Master (Radtac), Prince2 Practitioner (APM)
- MA Human Rights, University of Sussex

Contents

Project 1: Residential - Isokon Flats, London


Project 2: The Priory Secondary School - Lewes

Project 3: Residential - Oxfordshire

Concept gardens

Technical detailing

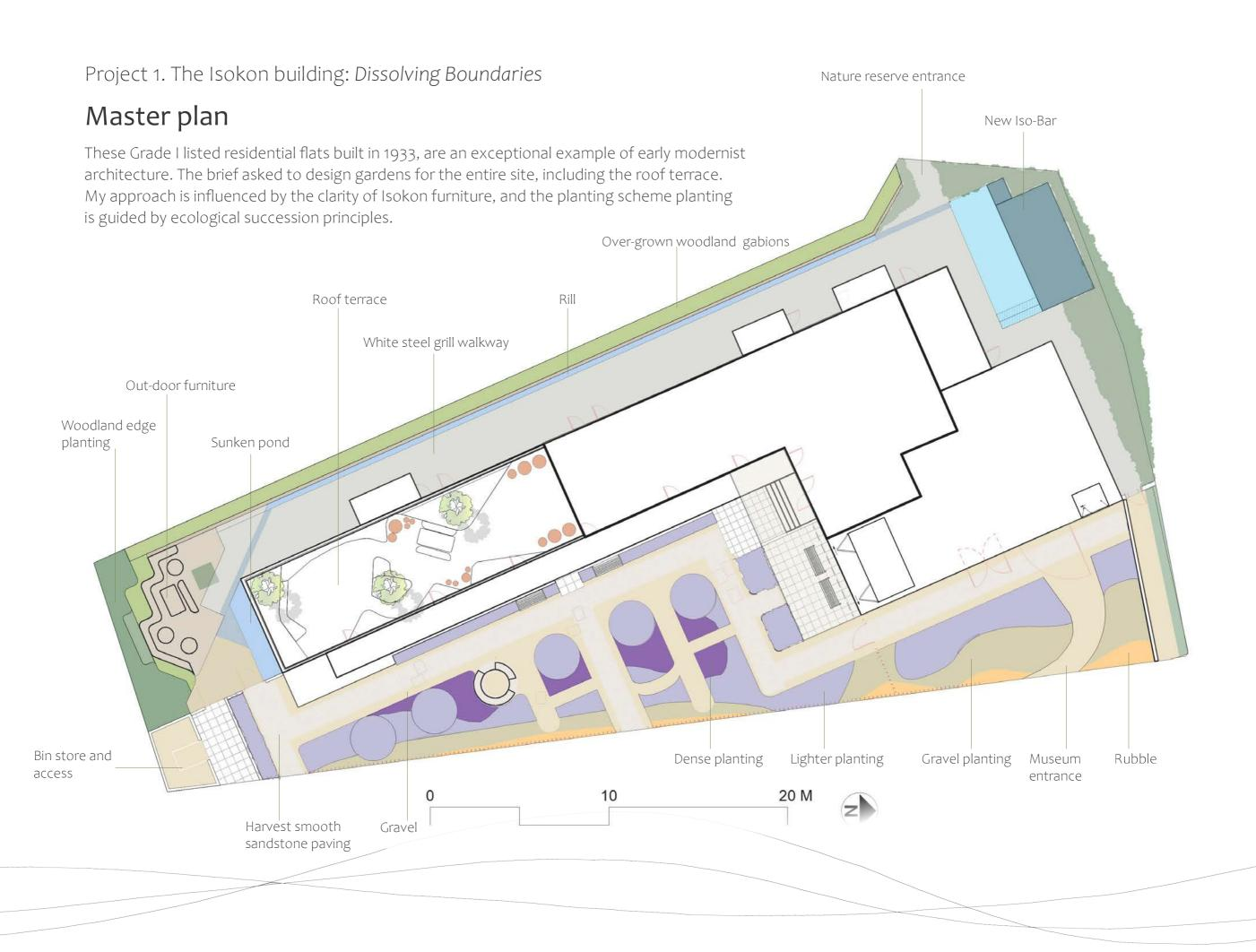
Contact details



Project 1

Isokon Building





Project 1. The Isokon building: Dissolving Boundaries

View into the new grassland garden

This garden rises from the street boundary. Beginning with gravel garden, progressing into denser meadow planting, reaching up to *Pyrus calleryana 'Chanticleer'*. The idea is to celebrate the Isokon building within its landscape. Grasses dominate the planting scheme year round, while spot plants shine from May to October.



Project 1. The Isokon building: Dissolving Boundaries

The woodland edge garden



Boundary path

Sustainability is essential to this design. To this end, I:

- reduced the use of new materials, e.g. reuse gabions, minimised new hard landscaping and level changes;
- used long lasting materials which can be repurposed, e.g. steel, stone, and gabions;
- increased the availability of growing spaces; and
- increase biodiversity.



Planting and material sample

Planted curved, terraced gabions help to create a space residents can relax into. Wooden cantilever benches and Isokon inspired furniture provide spaces for working, relaxing, and socialising all year round.

Viburnum opulus 'Roseum'













Project 1. The Isokon building: Dissolving Boundaries

The roof garden

The intention is to create flowing space and joyful atmosphere.



Pittosporum tenuifolium 'Tom Thumb'



Anemanthele lessoniana



Salvia nemorosa 'Caradonna'



Pittosporum tenuifolium 'Wrinkled blue'



Pennisetum advena 'Rubrum'



Stschys byzantina 'Silver carpet'

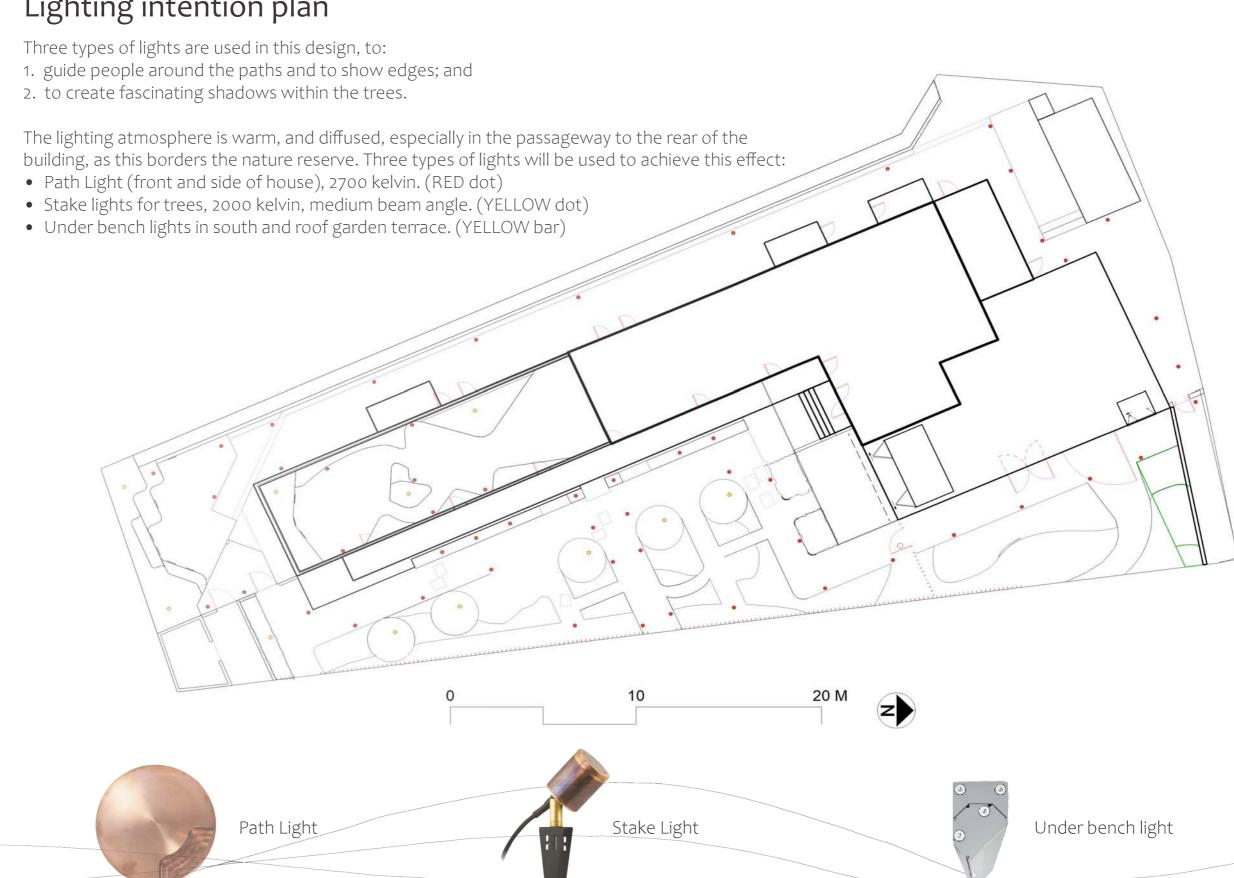


Lavandula angustifolia 'Hideote'



Project 1. The Isokon building: Dissolving Boundaries

Lighting intention plan

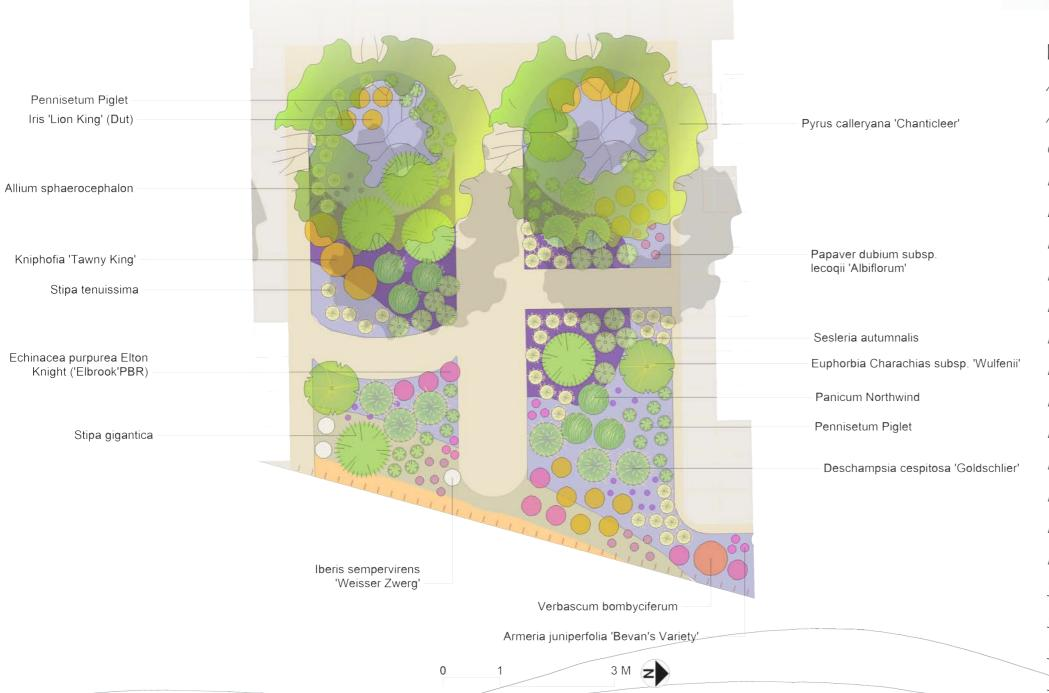


Project 1. Isokon building: Dissolving boundaries

Planting plan

This is a sample from the eastern garden. Planting progresses from gravel to denser grassland planting, and rises to *Pyrus calleryana 'Chanticleer'* trees closest to the Isokon Building. The idea, is for the building to rise out of the landscape, while creating an immersive garden for residents.





Plant list	Qty
Allium sphaerocephalon	64
Armeria juniperfolia 'Bevan's Variety'	37
Carpinus betulus	5
Deschampsia cespitosa 'Goldschlier'	31
Echinacea purpurea 'Rubinstern'	24
Euphorbia characias 'Wulfenii'	16
Fagus sylvatica 'Dawyck'	1
Iberis sempervirens 'Weisser Zwerg'	35
Iris 'Lion King'	46
Kniphofia 'Tawny King'	13
Panicum Northwind	27
Papaver dubium subsp. lecoqii 'Albiflorum'	29
Pennisetum piglet	106
Prunus cerasus 'Morello'	1
Prunus lusitanica	11
Pyrus calleryana 'Chanticleer'	5
Sesleria autumnalis	46
Silene dioica	28
Stipa gigantea	24
Stipa tenuissima	136
Verbascum bombyciferum	4



Steps

Project 2. The Priory School, Lewes: No voice is too small to make a difference.

School quad master plan

Porous resin bound natural aggregate

Porous resin bound coloured glass

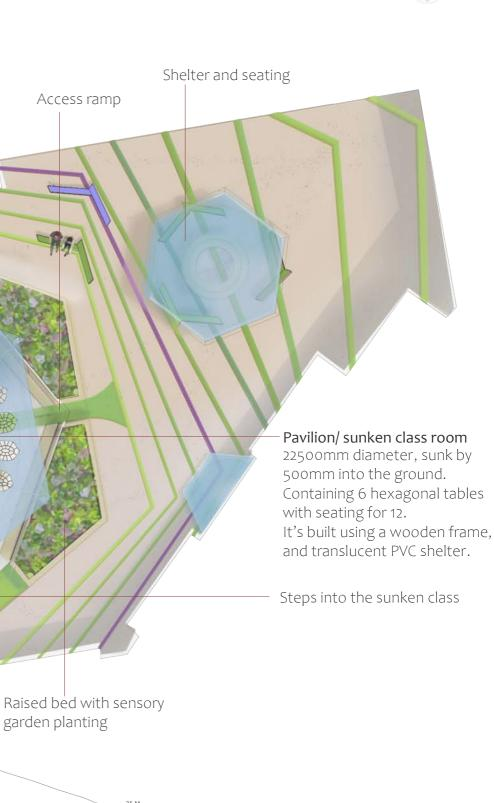
Carpinus betula 'Fastigiate'

Priory High School serves the community around Lewes. The brief was to revitalise the central quad for the entire school, and the internal courtyard used primarily by teachers (see next slide).

My aim with this design was to reinforce the school's mission, which is to help all students to become "ready to confidently take their place in the world." To achieve this, I used the existing shape of the quad, to create a large inclusive sunken gathering space surrounded by plants, from which the space resonates outwardly into the world.

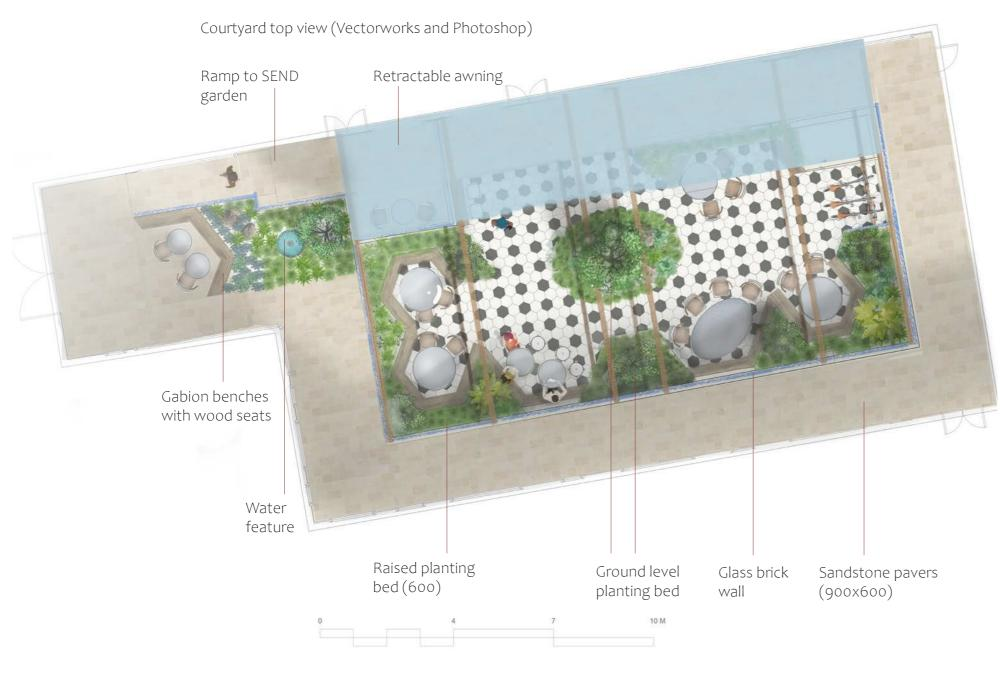
Gabion benches with

wooden seats



Project 2: The Priory School, Lewes: No voice is too small to make a difference.

Courtyard master plan



SEND courtyard

With this space I wanted to create a cafe-like space for staff to get away from the stresses and strains of school. Mass planting of *Hakonechloa macra* to make the area feel lush, and a retractable awning ensures year round usability.





Planting sample







Magnnolia 'Fairy Blush'



Hosta (Tardiana Group) 'Halycon'



Polypodium vulgare





Project 3

Residential garden, Oxfordshire



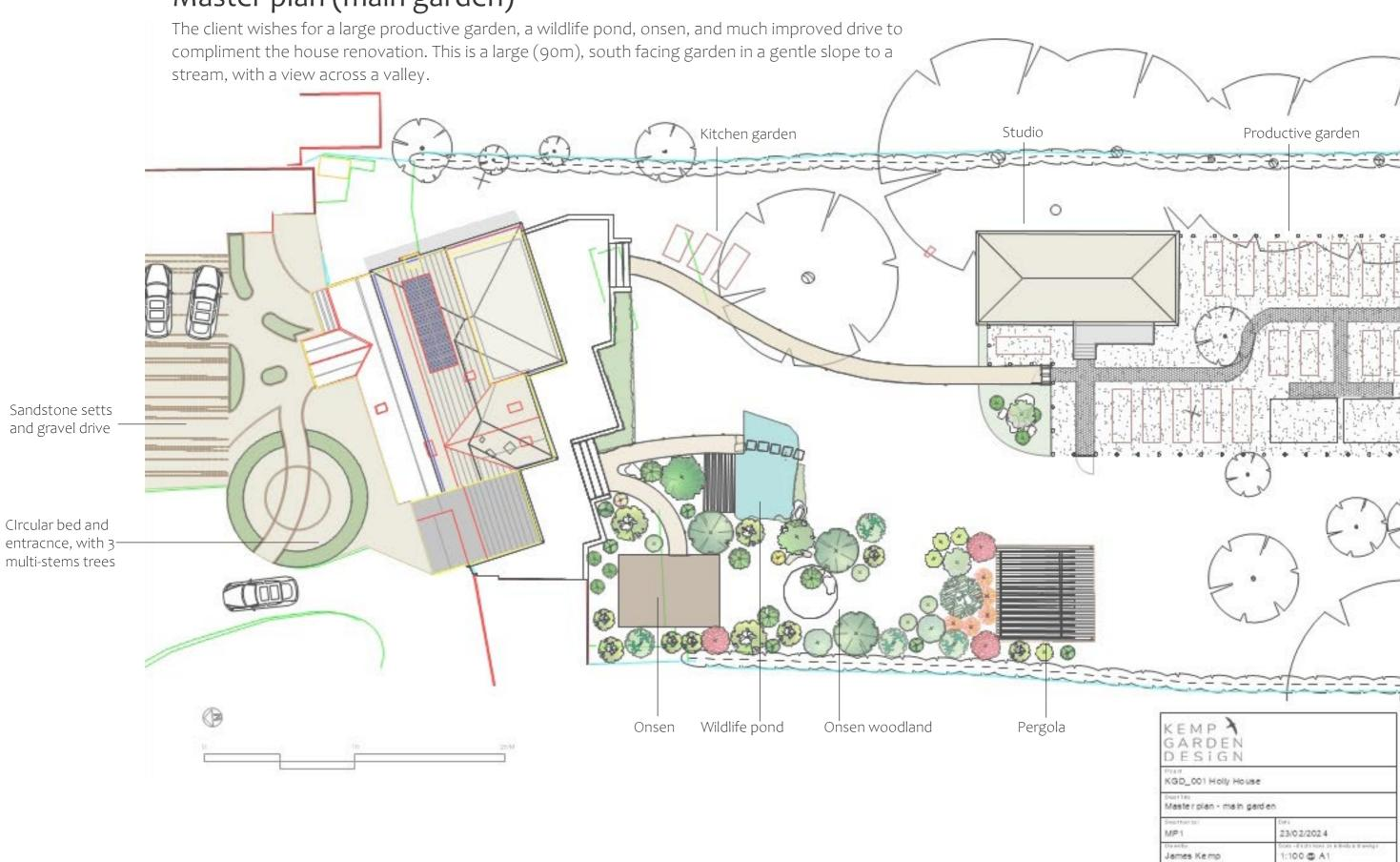






Project 3. Residential garden, Oxfordshire

Master plan (main garden)



Private client, Oxfordshire (work in progress)

Onsen garden planting plan: trees and shrubs only



ONSEN GARDEN TREE AND SHRUB PLANTING PLAN

This is the tree and shrub planting plan for the onsen and wildlife pond garden. Plants in blue text would be planted before work on the onsen, pond, and pergola begin. The other plants would be planted once work is complete.

The idea is to create a intimate and calm woodland space, and view from the onsen, with subtle references to Japanese gardens. This is created using:

- the circular focal point in the centre of the garden;
- · boulders:
- a preponderance plants native to east Asia; and
- · Japanese garden ornaments.

Trees are small to medium, so that the views across the valley are not obscured. Flowering will spread across the year, and winter interest will be ensured by stem colour and scented ever greens.

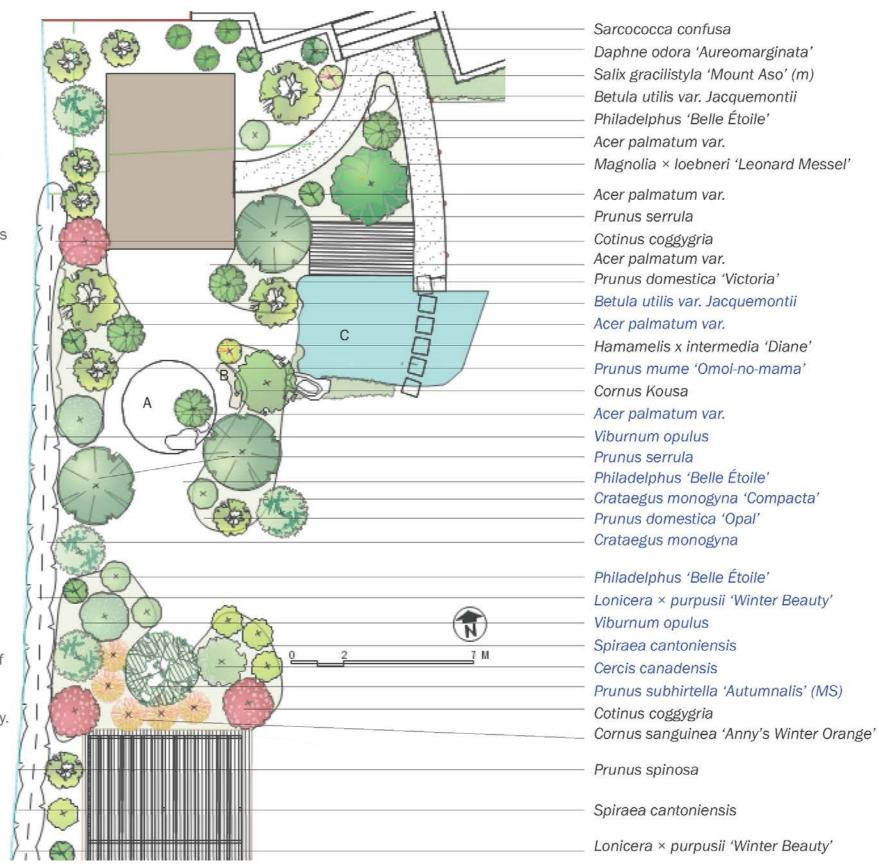
There are four Acer palmatum, the varieties of which will need selecting.

DETAILS

A. The surface of this round is made up of gravel, boulders and cobbles, while its edge is corten steel. Three boulders will be placed on it, and a single Acer palmatum veriety will grow in it.

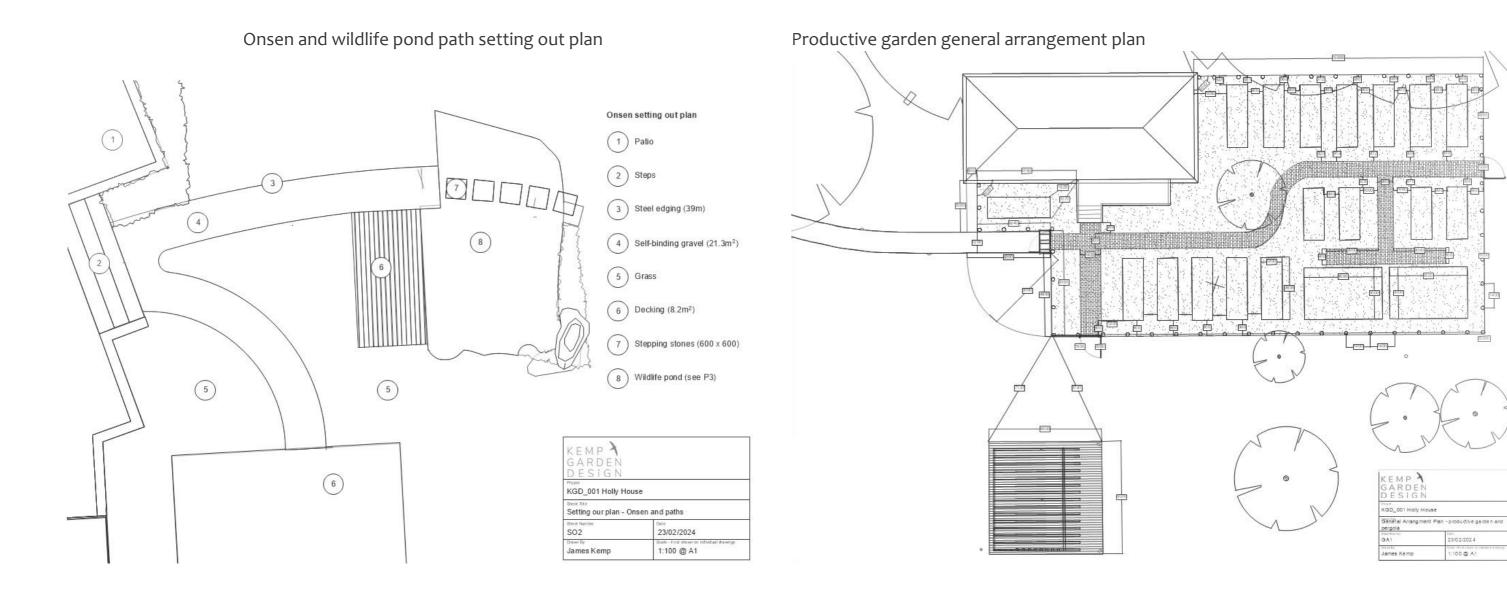
- B. A curved stone bench for two, in the shade of one of the multistemmed *Prunus serrula*.
- C. Wildlife pond planting plan to be provided separately.

ROSE AND HERBACEOUS PLANTING PLAN
This part of the planting scheme will lead with grass,
rose, Verbena, Sanguisorba, and Astrantia cultivars.
Climbers will be selelected for the pergola.



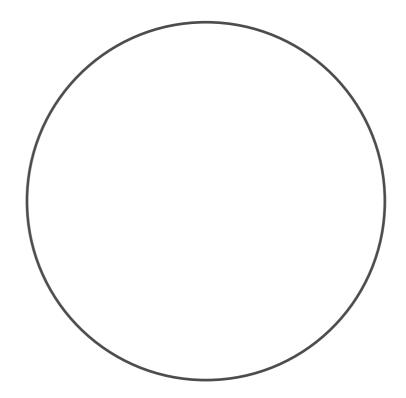
Private client, Oxfordshire (work in progress)

Construction details



Concept garden

The re-connecting garden



'The re-connecting garden'


Concept garden: RHS Global Impact

The brief was to devise a concept garden for the RHS Global Impact challenge. My submission concerned **loneliness**. In the garden's heart are two facing mirrors at either end of a small pond containing beautiful lillies. Two people enter the garden from opposite sides, and walk through high hazel fences to a wooden stool. Seated on the stool, however, the viewer can see the another person, but only in the mirror, framed with beautiful plants.

The aim is to create a sense of **longing to connect with the person in the mirror - to re-connect**.

Success, would be measured in hugs.



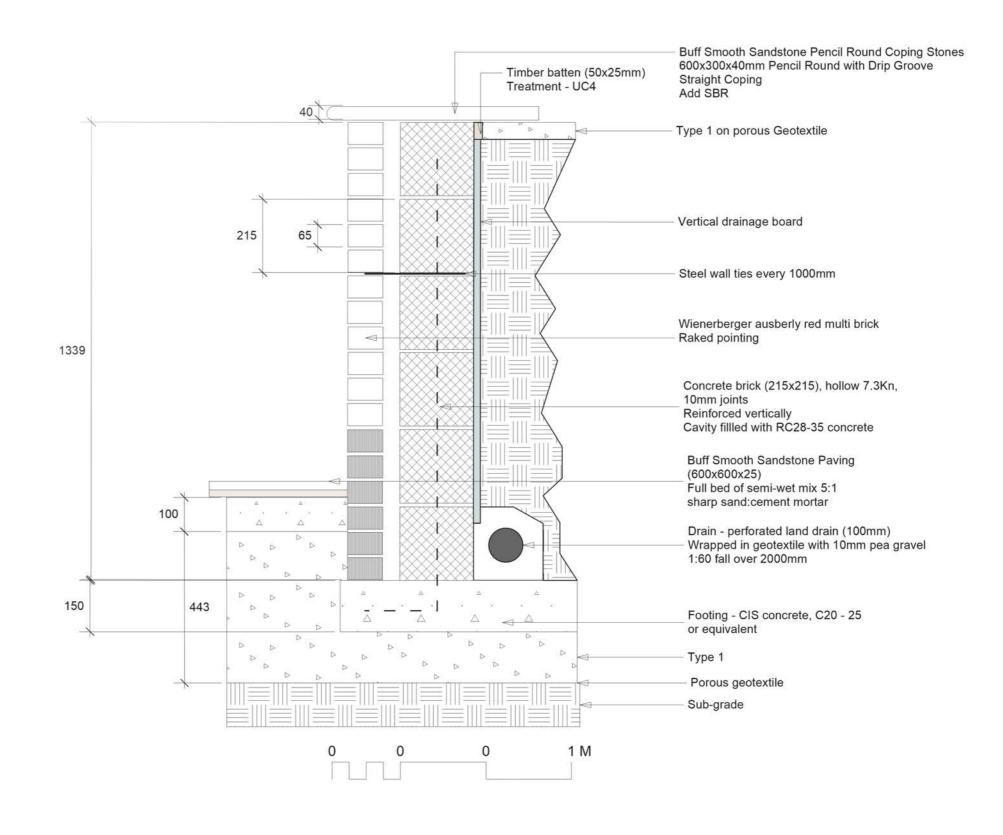




Wall section

Construction drawing

Low retaining wall, with drainage behind and paving in front.

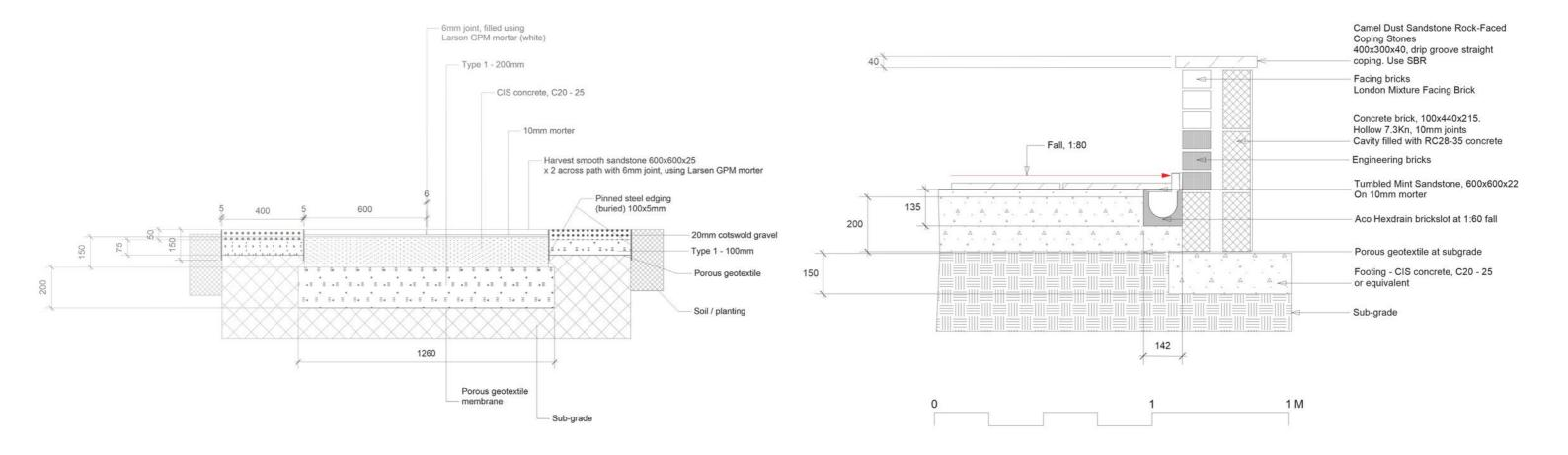


Drainage and paving

Construction drawing

Paving section

Drainage section



Contact

James Kemp BSc(Hons), MA, PG Cert., PGDip.

@: jickemp@gmail.com

Mobile: 0794 942 1035

IG. j.i.c.kemp

