# CREATIVE PORTFOLIO



#### MARY AWARITEFE - GARDEN DESIGNER

## **ABOUT ME**

Mary Awaritefe

Garden designer





Mary Awaritefe, is a versatile professional who holds a diploma in Computer Engineering and a bachelor's degree in Forestry and Wildlife, and most recently Graduated as a Garden Designer from KLC School of Design. Mary embodies a unique blend of technology, ecology, and artistic expression.

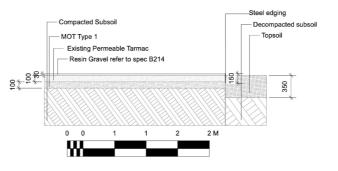
Through thoughtful design, Mary creates spaces that captivate aesthetically and contribute to individual well-being. Her story unfolds as a narrative of passion, growth, and a commitment to harmonising urban life with nature. Mary's strong interpersonal and communication skills are one place where her artistic qualities find expression and this makes for excellent client engagements and interactions.

Mary has also enriched her experience by having the honour of volunteering at Hampton Court during the summer.


## CONTENT

HISTORIC GARDEN	4
COMMERCIAL GARDEN	8
RESIDENTIAL GARDEN	11
SHOW GARDEN	13
APPENDIX	15





#### Forecourt Night



Explore the Isokon Forecourt, a serene urban oasis where inviting seating, strategic shade trees, vibrant shrubs, L-shaped hedging, a calming water feature, and pleasant lighting converge. Meticulously designed for comfort and community, this haven within the city transforms urban chaos into a tranquil sanctuary, enhancing resident well-being and satisfaction.

**Rooftop Visuals** 

Day and Night Views



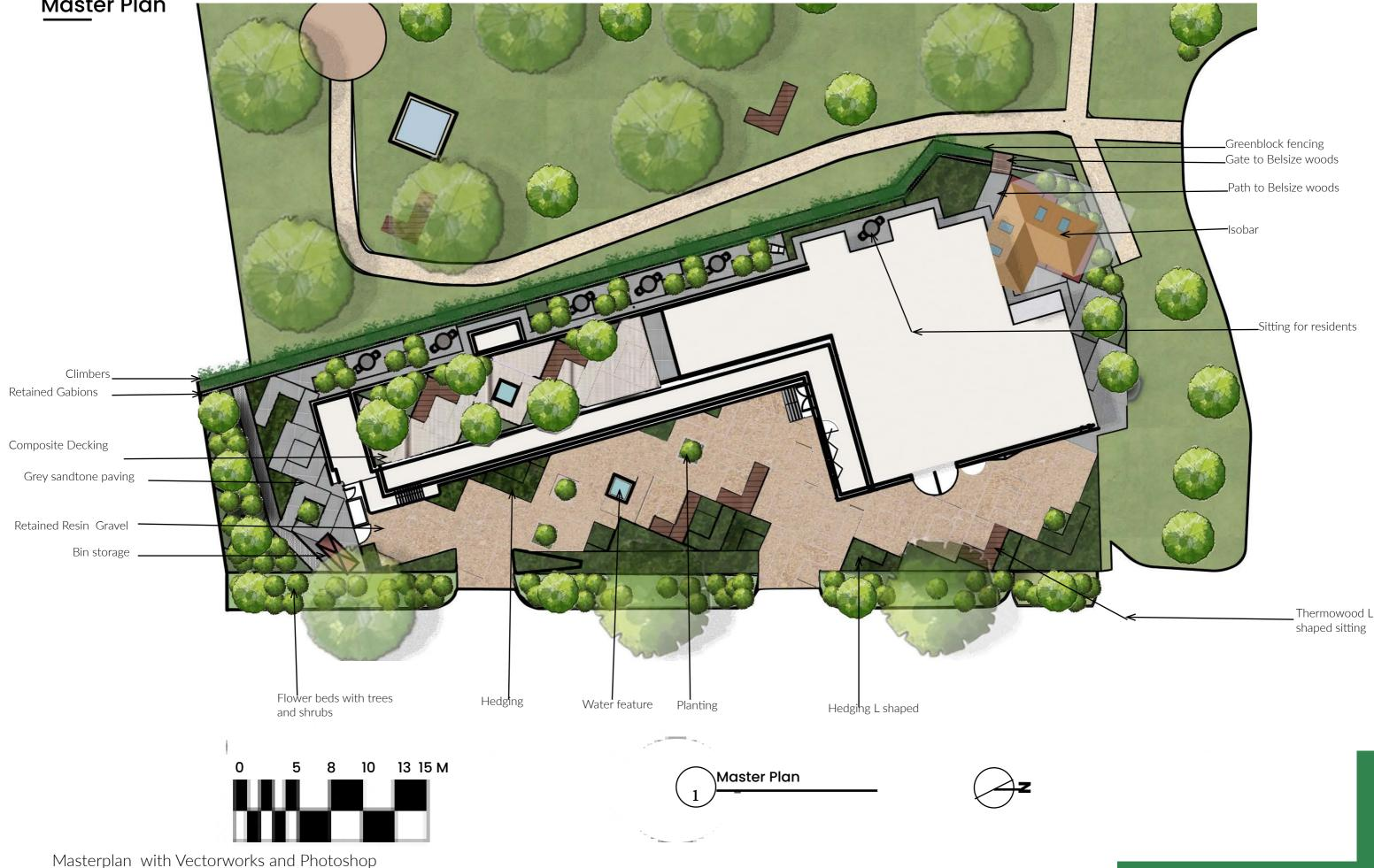
Isokon Rooftop Daytime



lsokon Rooftop Night time


Embark on a journey through the enchanting realm of the Roof Garden, a magical escape soaring above the urban hustle. As you traverse this elevated haven, a symphony of delights unfolds. A mesmerizing water feature glistens, its gentle melody harmonizing with the wind's whispers. Stoic trees, resilient against the whims of the breeze, stand as guardians, their branches a dance in the air. The composite decking flooring, a tactile pleasure underfoot, invites you to linger. As day transitions to night, the garden transforms under the spell of pleasant lighting, casting a warm glow upon this ethereal sanctuary—an invitation to dream among the stars.

Master Plan

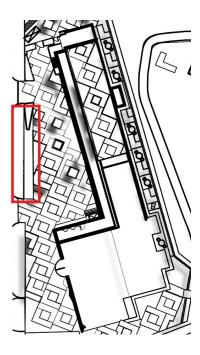


shaped sitting

#### **Planting Plan**



Planting plan with Vectorworks and Photoshop





## **COMMERCIAL GARDEN**

#### Courtyard



The Priory School Courtyard, a serene haven tailored for teacher tranquility, invites relaxation and collaboration. Purposefully designed for unwinding and recharging, this outdoor space envelops educators in a peaceful environment. It serves as a retreat where teachers can find reprieve, fostering a calm atmosphere conducive to both personal rejuvenation and collaborative engagement with colleagues.

## **COMMERCIAL GARDEN**

Sensory garden and Swale Visuals

Day Views



Priory School Swale



Priory School Sensory Garden

Embark on a whimsical journey through The Priory School's enchanted Sensory Garden in Lewes! A symphony of wind chimes beckons, captivating young hearts with its melody. Follow the aromatic trail, where wildlife dances among fragrant blooms and a cozy birdhouse hums with life. Wander through textured wonders and behold the kaleidoscope of blooming flora. Finally, at the garden's end, discover a bubbling water feature—a magical haven where every sense blossoms!

## **COMMERCIAL GARDEN**

Master Plan

Picnic area: This area wasdesigned to give students an outdoor eating area

Sensory garden: This area was made for the SEND children with a water feature , textured planting ,and flowering plants to en-

Masterplan

2


Courtyard :A relaxing haven for teachers with planted -areas, resin gravel flooring and wooden sitting

Quad:A space for students to sit, and interact with a center stage for meeting with students Planting eqaully surronds the quad and flooring done with resin gravel

Swale: This area of the school has been comverted to a swale to address the drainge issues in the field .Mesh separing the drains from the children with planting and seating

## **RESIDENTIAL GARDEN**

#### Back Garden



In the herbal haven of your backyard, aromatic treasures await. Rosemary, thyme, lavender, and bay unite in a fragrant dance, ensuring a sensory symphony that lasts through the seasons. A dedicated sitting area invites you to unwind, surrounded by nature's scented embrace. Touch the herbs, releasing pleasant aromas, while cool colors serenade your senses, offering a calming respite after a long day. An aromatic sanctuary where tranquility and nature converge.

## **RESIDENTIAL GARDEN**

Back garden Visuals

Night Views






A charming oasis where your heart feasts as much as your guests. Picture this: a cozy dining nook for delightful sips and bites, seating 8-10 people in a garden with ambient lighting to uplift the space. Add a dash of childhood joy with a play area, a pinch of herbal magic in a dedicated garden plot, and voila—a living wall that breathes life into your haven! Let the garden symphony begin!

#### SHOW GARDEN Mood/Concept Board
















## **SHOW GARDEN**


**RHS Global Impact** 



The call of mother nature to human nature is a global impact show gadren that invites visitors to reconnect with the natural world and embrace sustainable living. Through a thought-provoking design and curated plant selection, the garden highlights the urgency of addressing environmental challenges such as climate change, biodiversity loss and habiat destruction. The garden aaims to inspire visiotrs to take action in their own lives and be mindful of their impact on the planet

## HAND DRAWING

#### Free Sketches





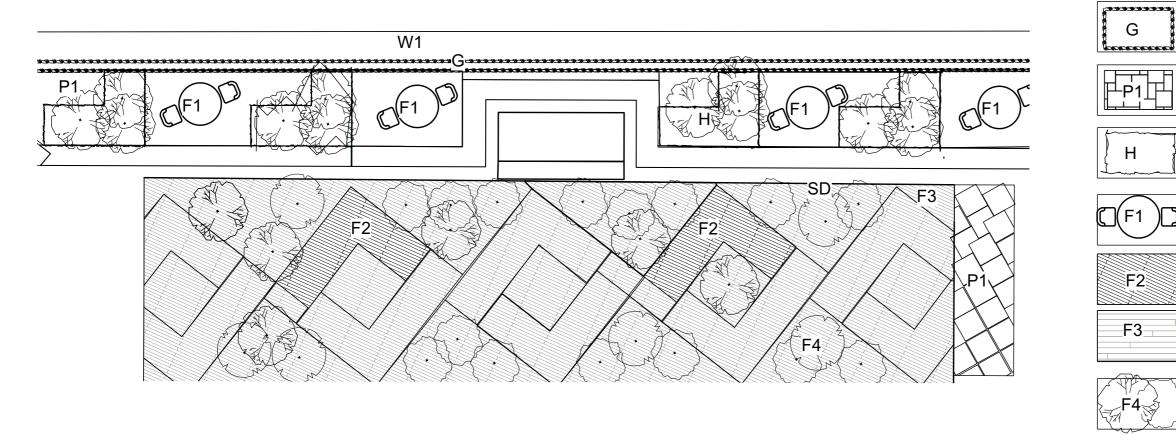


Potted plant





General Arrangement Plan



General Arrangement Rear Garden and Roof top



Greenblock Solid dense block 100X440X215mm



Gabions retained at back



600x 600x 25mm thick Sawn Buff Grey sandstone laid in square grid pattern

Proposed Hedge planting Refer to planting schedule



Casual sitting.Details tbc



Wood sitting. Details tbc

**Timber Decking** 



Container planting.Details tbc

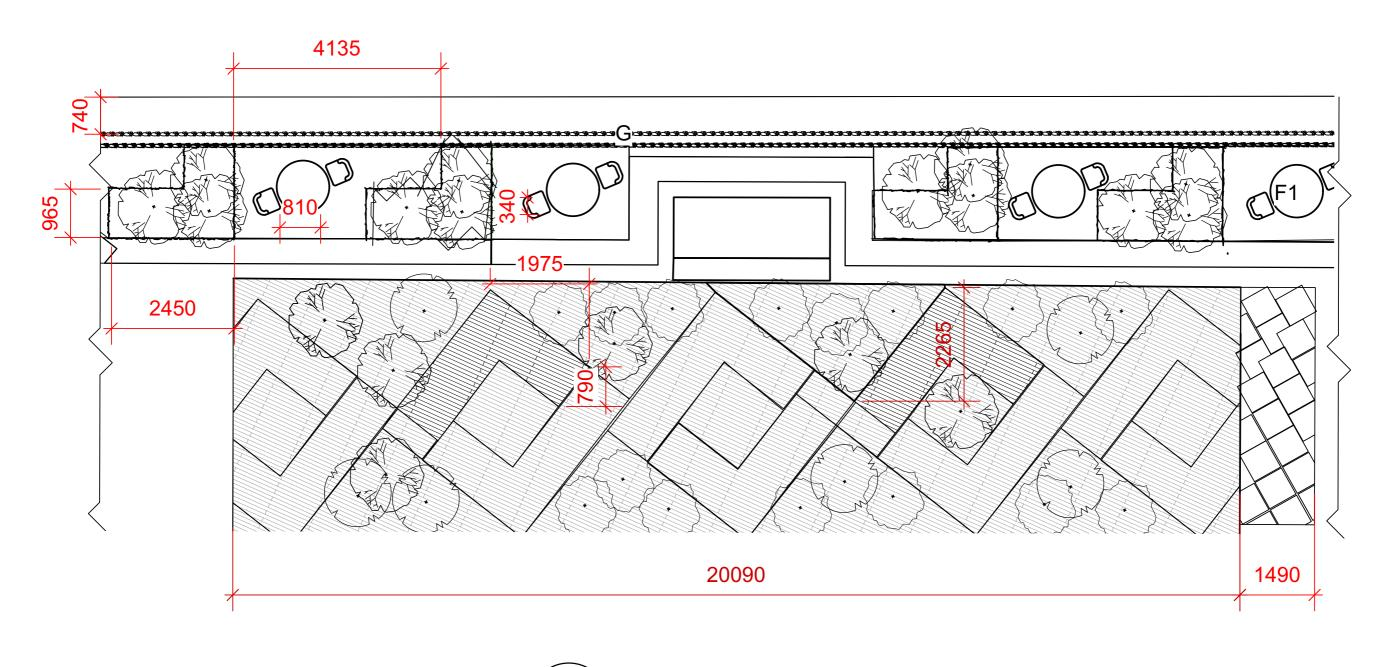


⊲z

Drain retained

#### APPENDIX

#### Setting Out Plan



1


Setting out Rear Garden and Roof top





#### Lighting Plan



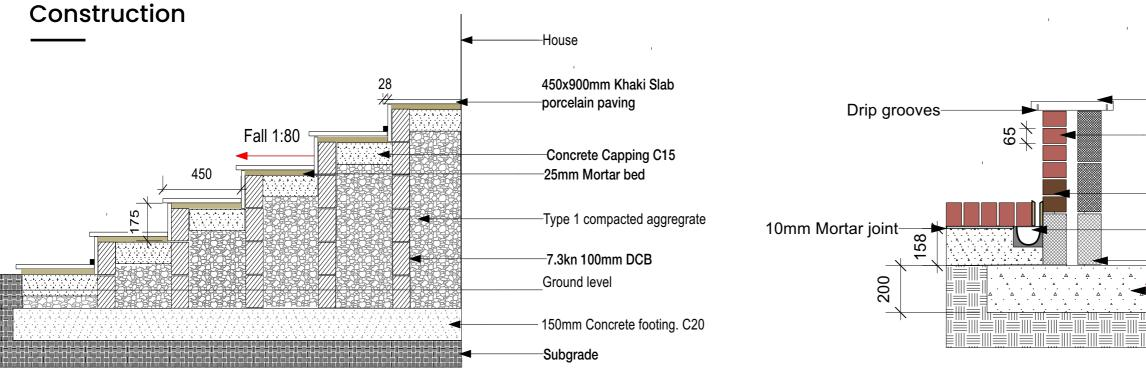




Planting Schedule

PLANT SCHEDULE FLOWER BED					
CATEGORY	LATIN NAME	GIRTH	FORM	QUANTITY	
TREES	Crataegus × lavalleei 'Carrierei'	12-14cm	Round/spherical, dark, dense crown	1	
SHRUBS	Sarcococca Confusa			18	
				1	
	Veronica 'Pascal'			11	
PERENNIALS	Polystichum polyblepharum			17	
	Polystichum aculeatum			3	
	Euphorbia amygdaoildes			56	
	Euphorbia cornigea			9	
	Liriope muscari 'Ingwersen'			25	
	Geranium Rozanne('Gerwat' PBR)			30	
	Iberis sempervirens'Snowflakes'			3	
TOTAL		ana an Isaa ay a		174	

## APPENDIX

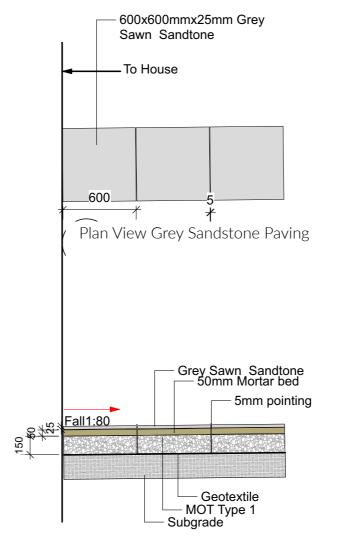


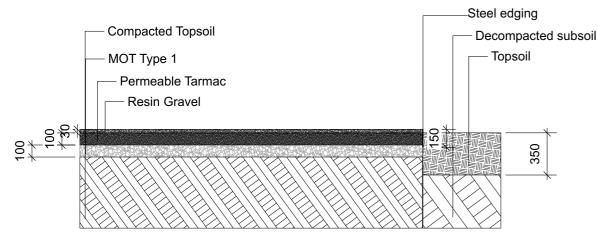
Slab Khaki Porcelain steps

#### **Construction Notes**

с С

25mm Mortar Joint should be made with 5parts Sharp sand and 1 part Cement Paving should be sealed with an SBR primer on site





Section View Steel Edging

Brick Wall with Aco drain

Section View Greysandstone paving

350 x 38 mm Buff sawn ——Yorkstone coping
——100 x 65 mm Facing bricks
100 x 65 mm Engineering bricks
Aco drain 100 x 75mm 440 x 215 x 100mm Hollow DCB Concrete footing
Compacted Soil-Subgrade

#### **Construction Notes**

Supplier: CED Stone

Soverign Grey Sawn Sandstone Paving sandblasted by the manufacturer

SBR primer should be used on site

Full bed of semi-wet mix 5:1 sharp sand: Cement mortar

20

Paving would be laid in a square grid pattern

Pointing would be mde with Larsen GPM mortar

