

Contents



Korean Pestaurant

HOSPITALITY DESIGN

Pages: 3 - 7



Peception Desk

DETAILED WORKING DRAWINGS

Pages: 11 - 13



Mixed Use Space

COMMERCIAL DESIGN

Pages: 8 - 10



Petreat Design

"SKRIVA" A WRITER'S RETREAT HOSPITALITY DESIGN

Pages: 14 - 15



Pesidential Design

FAMILY COTTAGE

AMARA DESIGN COMPETITION 2021


Pages: 16 - 17



Pesearch and Concept



LOCATION RESEARCH EXTRACT FROM THE DOSSIER

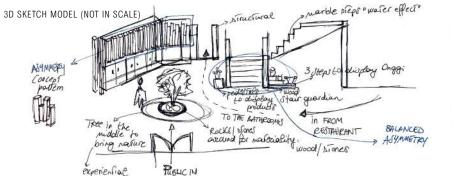


CONCEPT IMAGES

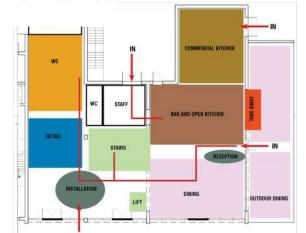
The concept Balanced Asymmetry will give form to a delighting game of organic geometric shapes vs rectilinear lines, warm light neutral tones vs darker ones. All together they will sit in harmony and create a unique fusion of contemporary design and traditional Korean motifs. The concept pays homage to the core values of the brand to inspire people to eat healthier and connect with nature.

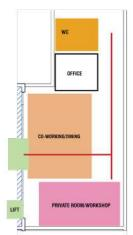
Design Development





HAND SKETCHES OF THE SHOP






ZONING DIAGRAMS





RESTAURANT RENDERED VISUAL



GROUND FLOOR FURNITURE & MATERIALS BOARD




WINE BAR AND KITCHEN RENDERED VISUAL



The first floor is designed as a multi-functional space, the lower ceiling allows to have a more private dining room, divided from the rest of the space with sound absorbing curtains. This area, thanks to the adjustable tables can be used as cooking workshops space as well. The rest of the area is dedicated to the co-working, in light of the large component of freelancers in the local population of the location. The same tables can become a dining space in the evening, making the most use of the space. Dumbwaiter lifts directly from the kitchen have been installed to allow the staff to serve the meals without using the public staircase.









SECTION - SOUTH

By the staircase a display of traditional Korean pottery take place. The pedestals and stairs are a clear representation of the concept Balanced Asymmetry, as they have different forms however together they still create an harmonious display.

The installation in the centre of the shop with the tree brings in nature and inside there is a mirror to represent water reflections, an important natural element in the native town of the founder. Layers of lights in different shapes rounded vs rectilinear have been selected to enhance an intimate atmosphere at night time in the overall space.

SKILLS SHOWN

Hand Sketching Model Making AutoCAD SketchUp Pro Enscape Photoshop InDesign




The decorative scheme for the space reflects the vibrant colours of Print Shop LA, and the work of the artists founder. The industrial style furniture reflect the heritage of the building, while they also inject a casual atmosphere for people to relax and unwind. The café area (top image to the right) can host up to 16 customers alongside the yellow banquette seating. The counter top is made or recycled terrazzo surface, copper sheets edges, and it's wrapped by bamboo. The coworking space (bottom right side) can host up to six people, in different positions.











PLAN GROUND FLOOR





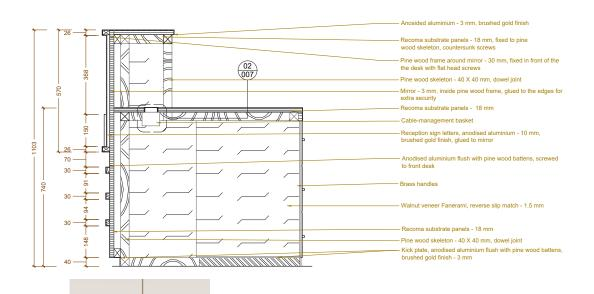


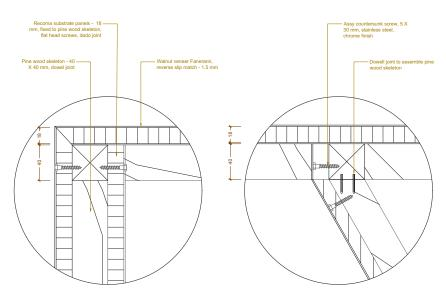
SKILLS SHOWN

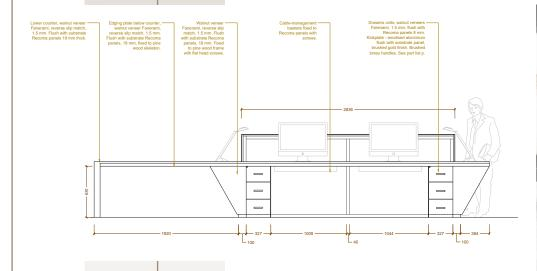
AutoCAD
SketchUp Pro
Enscape
Photoshop



Technical Drawings











Reclaimed walnut veneer sheets



Recycled anodised aluminium sheets



Reclaimed Swedish pine wood



Substrate panels in recycled juice packaging by Recoma

All materials are locally sourced from suppliers in Sweden, and sustainable, meaning reclaimed or 100% recycled and recyclable.

KEY:

- 01. Letters anodised aluminium
- 02. Mirror frame anodised aluminium
- 03. Decorative stripes front anodised aluminium
- 04. Front desk sides walnut veneer
- 05. Edge lower counter anodised aluminium
- 06 07. Sides lower counter walnut ve-

neer

- 08. Kickplate anodised aluminium
- 09 19. Skeleton reclaimend pine wood
- 20. Panels internal walnut veneer
- 21. Kickplate sides anodised aluminium
- 22 24. Panels walnut veneer
- 25. Decorative stripes side anodised aluminium
- 26. Lower counter walnut veneer

- 27. Top higher counter anodised aluminium
- 28. Drawers sides walnut veneer

Fanerami walnut veneer lower counter, adhered to Recoma substrate panel (x2) total 21 mm, fixed to pine wood skeleton, countersunk screws 5 X 30 mm, dado joint

> Drawers units - Walnut veneer Farenami flush with Recoma substrate panels - tot 11 mm. Kickplate, anodised aluminium flush with substrate panel - total 11 mm. Gysinge brushed

> > Internal panel for accessible counter, walnut veneer Farenami on Recoma substrate - 21 mm, dado joint, fixed to pine wood batten with countersunk

brass handles, see part list p.

- 29. Drawers kickplate anodised aluminium
- 30. Drawers handles antique brass
- 31. Kickplate rear anodised aluminium
- 32. Rear panel walnut veneer

SKILLS SHOWN

AutoCAD

SketchUp Pro

Enscape Photoshop





For the purpose of this project, a park in the island of Djurgården, between Stockholm City, and the archipelago was chosen as location. The theme preferred was a creative retreat, focused on female writers and bloggers. The interior scheme links to the of the Four Elements: Air, Fire, Earth and Water, through the use of colours, textile, and materials. This decision was inspired by the proximity to nature of the retreat's site.

SKILLS SHOWN

AutoCAD
SketchUp Pro
Enscape
Photoshop
InDesign









AMARA is a leading online platform for contemporary and luxury home decor. To support emerging talents, AMARA hosted a Student Interior Design Competition with KLC School of Design in July 2021. I was awarded Overall Winner among 15 shortlisted entries, by three industry professionals judges.

SKILLS SHOWN

AutoCAD

SketchUp Pro

Enscape

Photoshop

InDesign



"I thought Claudia's spatial planning was very good and I loved her used of colour, pattern and texture. She offered some clever design solutions to what was a tricky brief. There was a strong continuous thread from initial concept right through to her final visuals. Her presentation boards were excellent and her visuals really sold the overall design scheme."

CHARMAINE WHITE - FOUNDER THE WHITE HOUSE INTERIORS

"The scheme is well structured and considered, paying close attention to the brief. The use of colour, responsible sourcing and furniture placement results in a cohesive proposal."

RODDY CLARKE - DESIGNER, PRESENTER AND JOURNALIST









FOR MORE PROJECTS AND DETAILS VISIT **WWW.INTERIORSBYAMBROSI.COM**